

www.wagner-sinto.de



MOULDING - POURING - RECLAMATION

Heinrich Wagner Sinto Products





PERFECTION IN EVERY SINGLE MOULD -

Moulding plants, pouring machines and plant technology made by HWS.

perfection forms in a sustainable way. Right from the concepts such as HWS sand reclamation.

Since we were established, we have been searching beginning, a pioneering spirit shaped our thoughts for new ways to achieve perfection. What began in and our ambitions for well thought-out system solutions. 1937 in Bad Laasphe, Wittgensteiner Land has In this way, as part of the Sinto Group in the 80's, we become a true success story by the present day. revolutionised the everyday life in foundries by means With more than 80 years of experience, more than of the SEIATSU airflow squeeze moulding process. 730 customised systems and an expertise network Even in the new millennium, we contribute to the consisting of 340 employees nationally and more than stable future development of foundry technology as 4,000 Sinto employees worldwide, we know that one of the leading companies thanks to sustainable

MADE IN GERMANY

02 | HEINRICH WAGNER SINTO 03

AHEAD OF INDUSTRY 4.0 –

the HWS digitalisation concept.

matched components - from control hardware and management. and software to high-precision sensor tech-

In today's highly automated production lines, nology, including programming by HWS speprecise coordination of all plant areas is cialists - processes are digitally coordinated. essential. HWS supports its turnkey system Apart from a high interface compatibility, the technology with a customised digitalisation HWS digitalisation concept relies on intuitive concept - efficient and smart. Using perfectly operation and fully automatic data acquisition

Software

ALS Advanced

Moulding plant monitoring system with functions such as fault analysis

GLS Advanced

Pouring machine monitoring system with additional information acquisition and analysis

SmartDashboard

Situation-dependent and rule-based production data representation

SMART sensor

VCS 2010

■ Image processing system for mould fault detection

Interfaces

ERP systems

■ ERP interface for production specifications and status feedback

Reporting systems

■ XML interface for report generators and customer-specific report generation

Recipe importing

■ Recipe interface for importing mould parameters and sprue cup driller coordinates

ODBC-enabled export database

■ Database interface for customer-specific database queries

■ Interfaces at field level (e.g. PLC to PLC)

04 | **DIGITALISATION** 05

AIRFLOW GUIDED PRECISION -

HWS tight-flask moulding machines and moulding plants.

corner is possible based on the SEIATSU airflow create the prerequisites for the moulding of even squeeze moulding process. The turnkey tight-flask highly complex pattern geometries - silent and moulding machines and moulding plants from HWS energy-efficient.

Targeted moulding sand compaction down to the last for manual, semi-automatic or fully automatic use

PROCESS

- SEIATSU airflow squeeze moulding process
- SEIATSU.plus (pattern-side pressing)
- Aeration technology ACE







06 | TIGHT-FLASK MOULDING MACHINES AND MOULDING PLANTS 07

Lifting moulding machine


Type HSP/HSP-D

- Roller lifting and pattern turntable for the manufacture of cope and drag moulds
- Flat squeeze plate, elastic squeeze cushion or multi-ram press
- Sand filling conveyor belt with option for manual intervention or dosing device
- Automatic or manual moulding box transportation on roller conveyors or with lifting devices

Technical data		
Туре	Max. output approx. compl. (moulds/h)	Max. moulding box size (mm)
HSP	35	650 x 500
	18	1,000 x 800
HSP-D	80	650 x 500
	40	1,250 x 1,000

Subject to technical changes.

Subject to technical changes



Type DAFM-S/DAFM-SD

- Pattern roller conveyor (each one mould half) or pattern turntable (for cope and drag moulds)
- Flat or elastic squeeze plate or multi-ram press
- Sand filling conveyor belt with option for manual intervention or dosing device
- Automatic moulding box transportation on roller conveyors

Technical data				
Туре	pe Max. output approx. compl. (moulds/h)			
DAFM-S 50		1,000 x 800		
	10	2,500 x 2,000		
DAFM-SD	100	500 x 400		
	50	1,250 x 1,000		





Fully automatic lowering moulding machine

Type EFA-S/EFA-SD

- Pattern roller conveyor and pattern shuttle truck or pattern turntable (for cope and drag moulds)
- Multi-ram press as standard equipment
- Sand filling via dosing device
- Automatic moulding box transportation on roller conveyors

Technical data			
Туре	Max. output approx. compl. (moulds/h)	Max. moulding box size (mm)	
EFA-S 60		1,000 x 800	
	20	2,500 x 2,000	
EFA-SD	140	500 x 400	
	80	1,600 x 1,250	

Subject to technical changes.



Fully automatic twin-type moulding machine

Type ZFA-S/ZFA-SD

- Pattern roller conveyor and pattern shuttle truck (for simultaneous production of cope and drag moulds) or pattern turntable (for 2 cope and drag moulds or 1 pair of moulding boxes)
- Multi-ram press as standard equipment
- Automatic moulding box transportation on roller conveyors

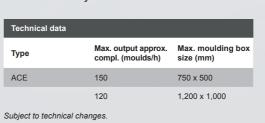
Technical data				
Туре	Max. output approx. compl. (moulds/h)	Max. moulding box size (mm)		
ZFA-S	250	500 x 400		
	160	1,600 x 1,250		
ZFA-SD	250	500 x 400		
	160	1,600 x 1,250		
Cubiaat ta taabnigal abangaa				

Aeration moulding machine

Type ACE

- Pattern turntable
- Mould compaction via aeration sand filling and double-sided pressing, no overfilling of sand
- Automatic moulding box transportation on roller conveyors

Technical data			
Type Max. output approx. compl. (moulds/h)		Max. moulding box size (mm)	
ACE	150	750 x 500	
	120	1,200 x 1,000	





08 | TIGHT-FLASK MOULDING MACHINES AND MOULDING PLANTS 09

FLEXIBLE MOULDING WITH SAVINGS POTENTIAL -

HWS flaskless moulding machines and moulding plants.

Flaskless moulding machines and moulding plants including a two-stage, uniform compaction using from HWS create ideal basic conditions for quick and opposing squeeze plates. The highest precision flexible casting production. All essential processes without flasks - is possible thanks to the horizontal take place within the closed moulding machine system mould partition.



Compact moulding machine

Type FDNX

- Can be used as a compact stand-alone machine or as manual or fully automatic component in the plant environment
- Optimally suited for casting production with low core content
- Excellent mould quality due to aeration sand filling technology

Technical data				
Туре	Max. output approx. compl. (moulds/h)	Max. moulding cod sizes (mm)	Max. moulding cod height (mm)	
FDNX-0	100	450 x 350	150	
FDNX-1	80	500 x 400	180	





Moulding machine

Type FBO

- Different machine sizes for optimal coordination with production programs
- Ergonomically optimised workstation environment for the insertion of cores into lower mould halves
- Exceptional quality thanks to air flow sand filling

Technical data					
Туре	Max. output approx. compl. (moulds/h)	Max. moulding cod sizes (mm)	Max. moulding cod height (mm)		
FBO-III-S	160	610 x 508	200		
FBO-IV	100	710 x 610	250		
FBO-V	144	812 x 812	350		

Subject to technical changes.



11 10 | FLASKLESS MOULDING MACHINES AND MOULDING PLANTS

EFFICIENT MOULDING IN ANY POSITION -

HWS vacuum process moulding machines and moulding plants.

Physically bound and compacted with negative pressure - high-quality casting production can be realised under the most challenging environmental conditions using the V-Process. Flexible in the operational capability of the mould sand that manages without additional binders, the vacuum process moulding machines and moulding plants from HWS ensure high surface and dimensional accuracy as well as easy separation of the moulding sand and the casting using film.

Fully automatic V-Process

Test moulding machines

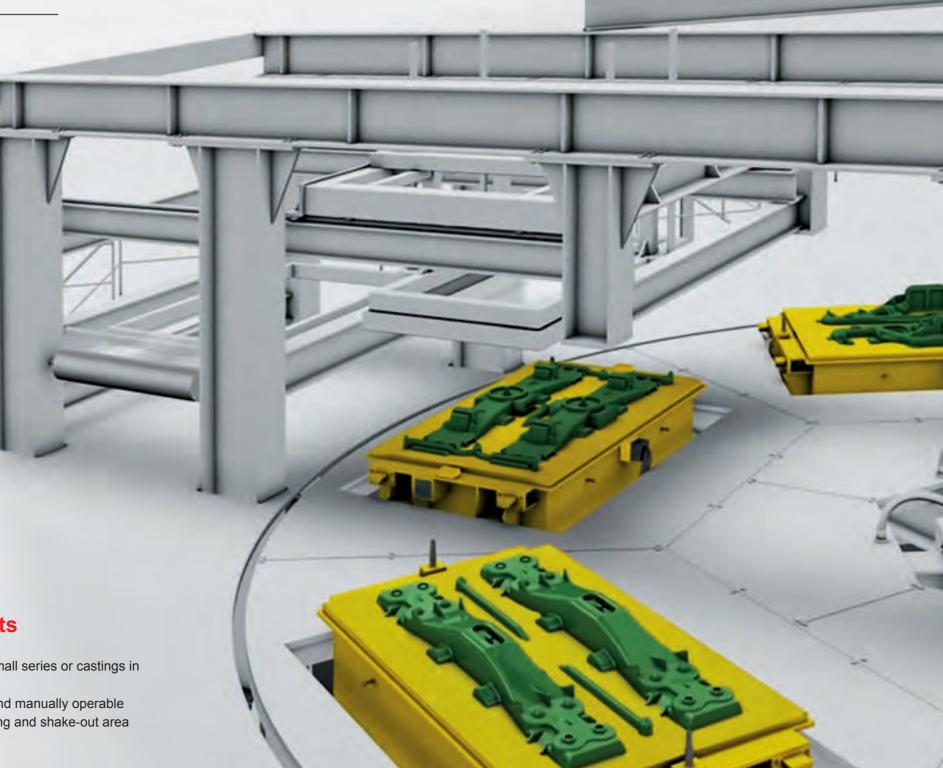
- Optimal for prototypes, pilot series, individual and small series production of special to series production castings
- Low investment volume

Semi-automatic moulding machines and moulding plants

- Optimal for the production of heavy cast parts, small series or castings in medium quantities
- Automated process within the machine system and manually operable components such as hoists for the pouring, cooling and shake-out area

Fully automatic moulding plants

Optimal for series production of everything from fittings to railway castings



VERSATILE AND PRECISELY COORDINATED -

HWS pouring equipment for sand moulds.

Adapted to the respective job profile, pouring equip- in all flaskless or tight-flask moulding machines or in ment from HWS ensures precise, repeatable and core package processes. sensor-controlled dosing during the pouring process

PROCESS

- Operator-controlled pouring process
- Semi-automatic pouring process
- Fully automatic pouring process




Pouring machine

P-series

- Semi and fully automatic pouring via electrically driven ladle-tilting device with synchronous servo-motors and PLC controller for all iron grades and aluminium
- Optional: automatic height adjustment of the pouring position, inoculation devices with up to 4 inoculant tanks, pyrometer and much more

Technical data			
Туре	Ladle content (kg)		
P10-W	600 – 1,400		
P20-W	1,400 – 2,400		
P30-W	2,400 – 3,200		





Pouring machine

GIMA-series

Manual pouring via hydraulic ladle-tilting device for all iron grades and light metals

Technical data			
Туре	Ladle content (kg)		
GIMA 8	500 – 900		
GIMA 12	1,000 – 1,500		

Subject to technical changes.



Pouring machine

FVNX-series

- Manual, semi or fully automatic pouring via electrically driven ladle-tilting device with synchronous servo-motors and PLC and micro-controller for all iron grades
- Optional: Pouring temperature measurement with a pyrometer, inoculation devices with inoculant tanks

Technical data		
Туре	Ladle content (kg)	
FVNX 8	500 – 900	
FVNX 12	1,000 – 1,500	

Subject to technical changes.



14 | POURING EQUIPMENT FOR SAND MOULDS 15

DEVELOPED FOR THE HIGHEST DEMANDS -

HWS pouring machines for aluminium die casting.

Regardless of whether it is an individually adjustable tilting angle or adjustment of the pouring speed, HWS number of adjustable parameters for maximum casting compact dimensions and efficient characteristics, they

are the guarantee of high productivity at comparatively low cost. Ergonomic operation and effective pouring machines for aluminium die casting rely on a maintenance options round off the made-to-measure pouring machine concept - which is tailored to the quality and sustainable material use. Thanks to their respective requirement profile from the single machine to the turnkey complete solution.

PROCESS

- Gravity tilt casting
- Low pressure casting



Tilt casting machine

PLS-series

- Flexible adjustability of the tilting angle and the tilting speed
- Precise control of the tilting movement
- Independent control of pouring ladle and die
- Compact and powerful machine units

Technical data				
Туре	Upper die plate (mm)	Lower die plate (mm)	Opening height (mm)	Overall dimensions (mm)
PLS-I	980 x 620	920 x 700	650	2,050 x 2,050 x 2,000
PLS-II	1,250 x 620	1,200 x 800	900	2,300 x 2,450 x 2,400
Subject to technical changes.				






Low pressure casting machine LPD-II

- Powerful closing and opening unit
- High removal precision
- Compact and powerful machine units

Technical data				
Туре	Upper die plate (mm)	Lower die plate (mm)	Opening height (mm)	Overall dimensions (mm)
LPD-II	2,040 x 1,000	2,500 x 1,400	1.835	7,000 x 4,500 x 5,600





Cooling system for die casting

- Targeted temperature management of the die via air and water cooling
- Individual control types corresponding to the specific needs
- Better material characteristics
- Short cycle times



17 16 POURING MACHINES FOR ALUMINIUM DIE CASTING

RESOURCE-FRIENDLY INTO THE FUTURE -

HWS systems for sand reclamation.

sand procurement are reduced to a minimum with The HWS process is individually adjusted to the HWS sand reclamation systems. HWS provides one respective characteristics of the output sand by using of the most energy-efficient and material conserving ceramic pressure rollers, a variably controlled contact mechanical processes on the market for the removal pressure and the resulting reclamation intensity.

The disposal of used sand, landfill disposal and new of binders using sophisticated system technology.

PROCESS

■ Reclamation of green sand and green sand/core sand mixture



Sand reclamation system **USR-II**

- Energy-efficient, flexible process unlike other comparable thermal reclamation
- Integrated sifting for separating sand and dust and for reducing fines
- Preservation of natural resources due to sand recycling

Technical data	
Туре	Input quantity (t/h)
USR-II	Max. 5
Subject to technical changes.	



19 18 | SYSTEM FOR SAND RECLAMATION



HEINRICH WAGNER SINTO Maschinenfabrik GmbH

Bahnhofstrasse 101 57334 Bad Laasphe Germany Telephone +49 2752 907-0

www.wagner-sinto.de